New Prairie United School Corporation

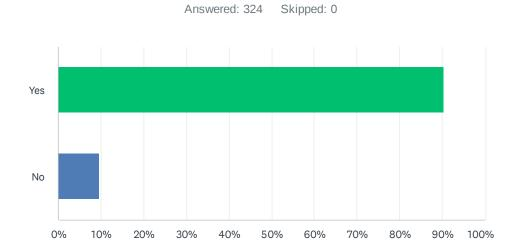
Our purpose at NPUSC is to ensure high levels of learning for ALL students.

NPUSC Families and Staff,

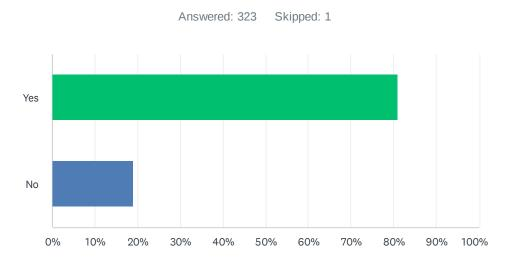
Due to the survey data, NPUSC will be forming a broad-based committee in the coming weeks to study this possibility more thoroughly. Many logistical and learning environment aspects must be considered and planned for first before a final determination is made about this approach to try to enhance student and staff safety. Also, research will be sought and reviewed about the impact of this approach on safety and the learning environment. Additional ideas to enhance student safety will also be considered.

We anticipate the committee to be established this year and will begin its work in the next 30 to 60 days. Recommendations about this concept and other safety measures will be developed and presented to our school board in early 2025. An additional survey will be presented in 2025 based on committee recommendations that will include more details prior to a final school board decision.

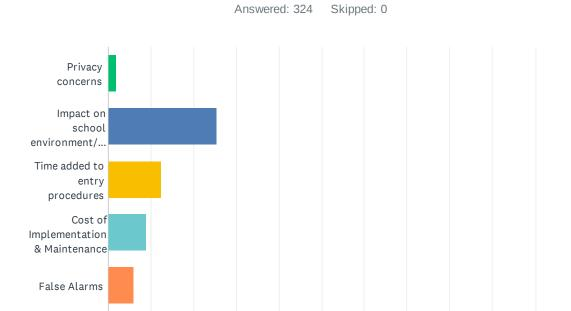
Students are likely to be surveyed as well, though parent permission will be required and sought at a later time. The school board will review committee recommendations and make a final decision on this approach by the end of the 2024-2025 school year.



ANSWER CHOICES	RESPONSES	
Yes	90.43%	293
No	9.57%	31
TOTAL		324



ANSWER CHOICES	RESPONSES	
Yes	81.11%	262
No	18.89%	61
TOTAL		323



No Concerns

10%

20%

30%

40%

50%

60%

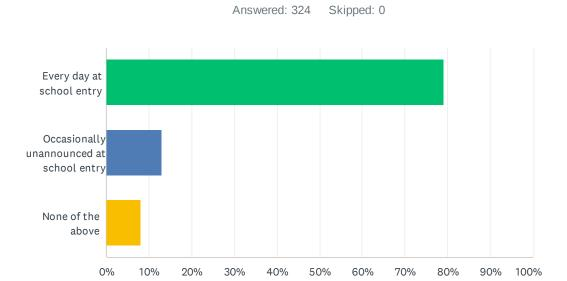
70%

80%

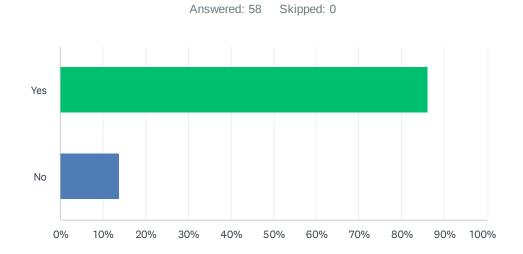
ANSWER CHOICES	RESPONSES	
Privacy concerns	1.85%	6
Impact on school environment/student anxiety	25.31%	82
Time added to entry procedures	12.35%	40
Cost of Implementation & Maintenance	8.95%	29
False Alarms	5.86%	19
No Concerns	45.68%	148
TOTAL		324

100%

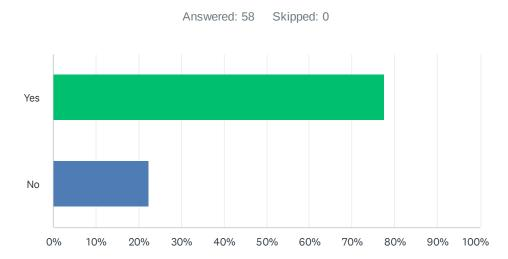
90%



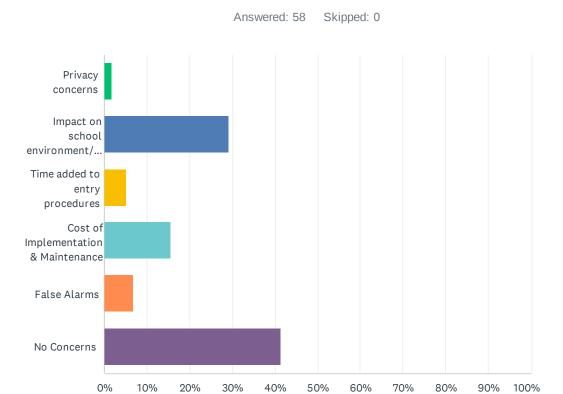
ANSWER CHOICES	RESPONSES	
Every day at school entry	79.01%	256
Occasionally unannounced at school entry	12.96%	42
None of the above	8.02%	26
TOTAL		324



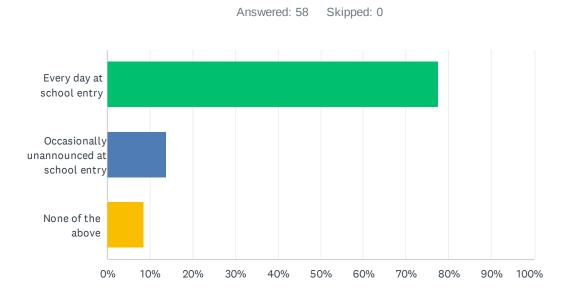
ANSWER CHOICES	RESPONSES	
Yes	86.21%	50
No	13.79%	8
TOTAL		58



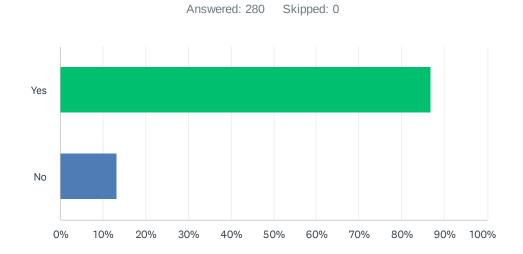
ANSWER CHOICES	RESPONSES	
Yes	77.59%	45
No	22.41%	13
TOTAL		58



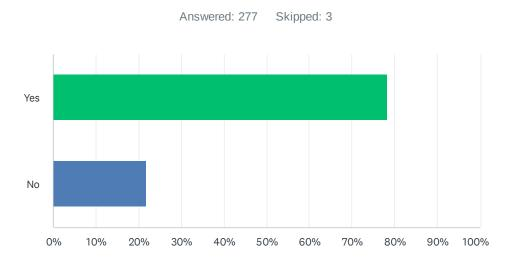
ANSWER CHOICES	RESPONSES	
Privacy concerns	1.72%	1
Impact on school environment/student anxiety	29.31%	17
Time added to entry procedures	5.17%	3
Cost of Implementation & Maintenance	15.52%	9
False Alarms	6.90%	4
No Concerns	41.38%	24
TOTAL		58



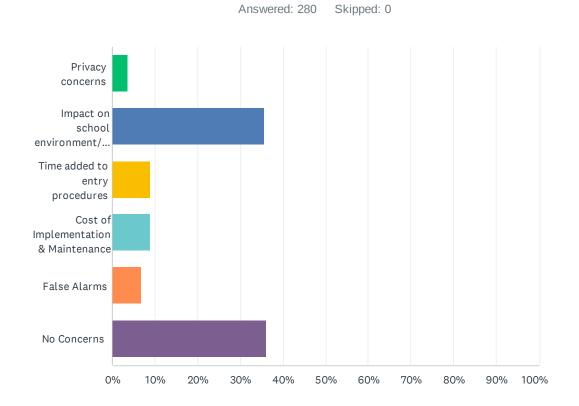
ANSWER CHOICES	RESPONSES	
Every day at school entry	77.59%	45
Occasionally unannounced at school entry	13.79%	8
None of the above	8.62%	5
TOTAL		58



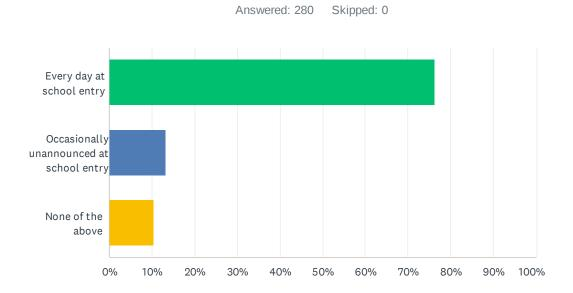
ANSWER CHOICES	RESPONSES	
Yes	86.79%	243
No	13.21%	37
TOTAL		280



ANSWER CHOICES	RESPONSES	
Yes	78.34%	217
No	21.66%	60
TOTAL		277

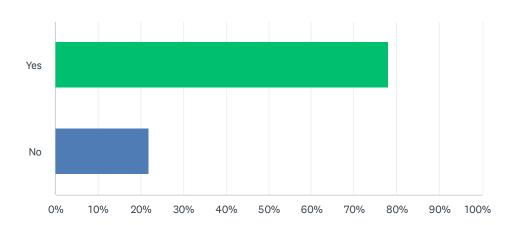


ANSWER CHOICES	RESPONSES	
Privacy concerns	3.57%	10
Impact on school environment/student anxiety	35.71%	100
Time added to entry procedures	8.93%	25
Cost of Implementation & Maintenance	8.93%	25
False Alarms	6.79%	19
No Concerns	36.07%	101
TOTAL		280

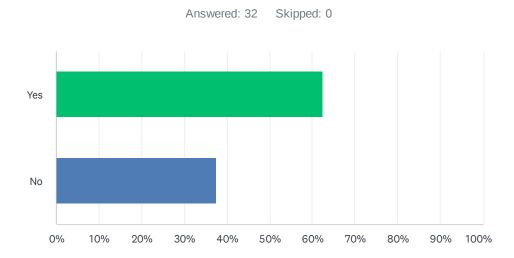


ANSWER CHOICES	RESPONSES	
Every day at school entry	76.43%	214
Occasionally unannounced at school entry	13.21%	37
None of the above	10.36%	29
TOTAL		280



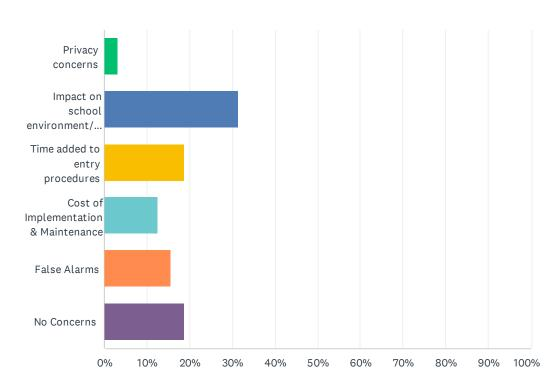


ANSWER CHOICES	RESPONSES	
Yes	78.13%	25
No	21.88%	7
TOTAL		32



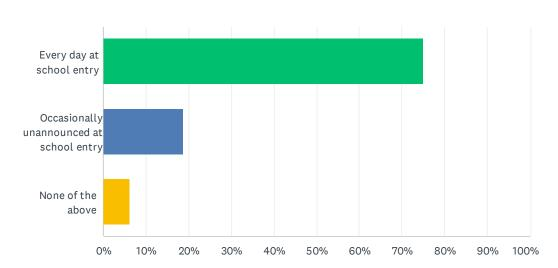
ANSWER CHOICES	RESPONSES	
Yes	62.50%	20
No	37.50%	12
TOTAL		32



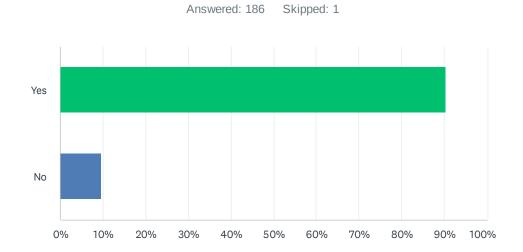


ANSWER CHOICES	RESPONSES	
Privacy concerns	3.13%	1
Impact on school environment/student anxiety	31.25%	10
Time added to entry procedures	18.75%	6
Cost of Implementation & Maintenance	12.50%	4
False Alarms	15.63%	5
No Concerns	18.75%	6
TOTAL		32

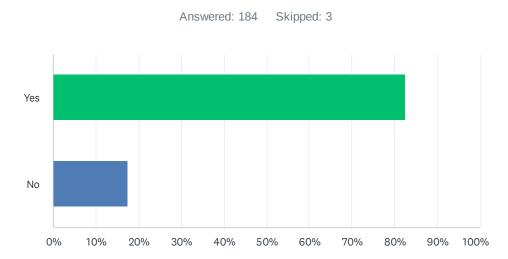




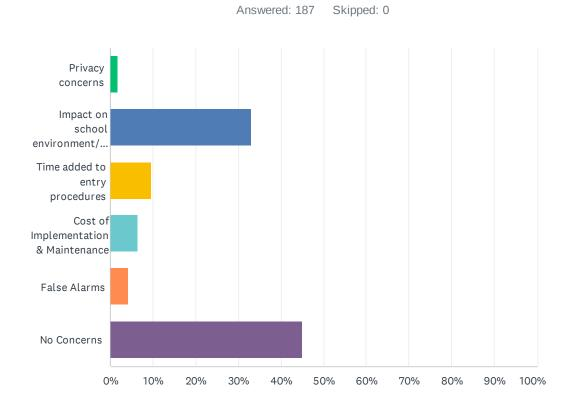
ANSWER CHOICES	RESPONSES	
Every day at school entry	75.00%	24
Occasionally unannounced at school entry	18.75%	6
None of the above	6.25%	2
TOTAL		32



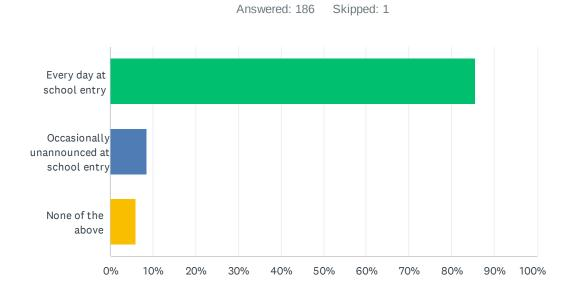
ANSWER CHOICES	RESPONSES	
Yes	90.32%	168
No	9.68%	18
TOTAL		186



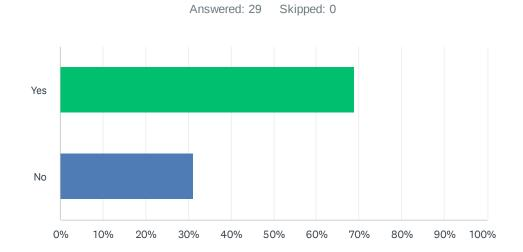
ANSWER CHOICES	RESPONSES	
Yes	82.61%	52
No	17.39%	32
TOTAL	18	84



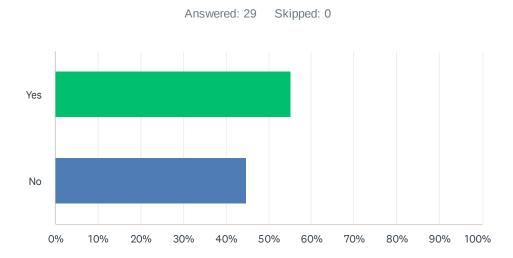
ANSWER CHOICES	RESPONSES	
Privacy concerns	1.60%	3
Impact on school environment/student anxiety	33.16%	62
Time added to entry procedures	9.63%	18
Cost of Implementation & Maintenance	6.42%	12
False Alarms	4.28%	8
No Concerns	44.92%	84
TOTAL		187



ANSWER CHOICES	RESPONSES	
Every day at school entry	85.48%	159
Occasionally unannounced at school entry	8.60%	16
None of the above	5.91%	11
TOTAL		186

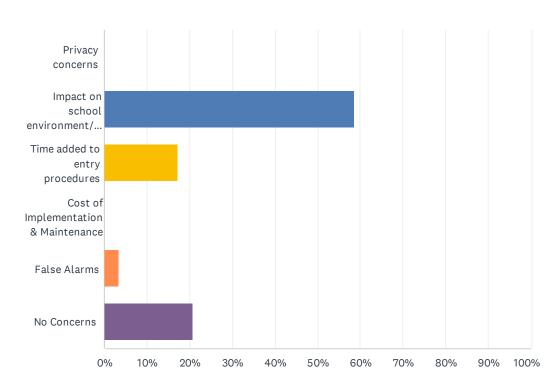


ANSWER CHOICES	RESPONSES	
Yes	68.97%	20
No	31.03%	9
TOTAL		29

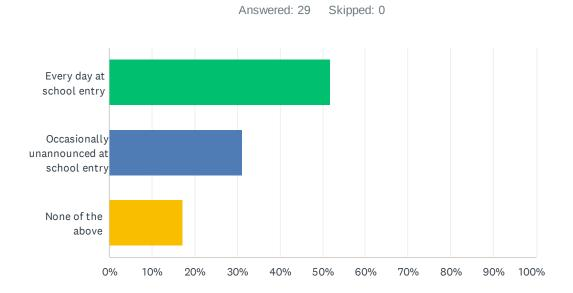


ANSWER CHOICES	RESPONSES	
Yes	55.17%	16
No	44.83%	13
TOTAL		29

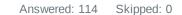


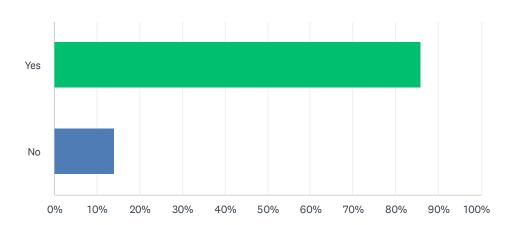


ANSWER CHOICES	RESPONSES	
Privacy concerns	0.00%	0
Impact on school environment/student anxiety	58.62%	17
Time added to entry procedures	17.24%	5
Cost of Implementation & Maintenance	0.00%	0
False Alarms	3.45%	1
No Concerns	20.69%	6
TOTAL		29

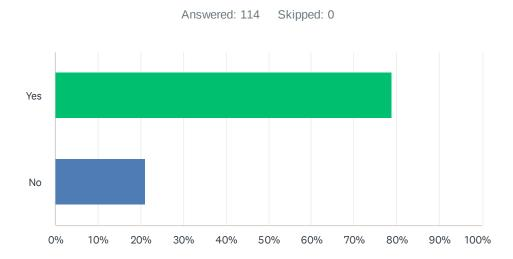


ANSWER CHOICES	RESPONSES	
Every day at school entry	51.72%	15
Occasionally unannounced at school entry	31.03%	9
None of the above	17.24%	5
TOTAL		29



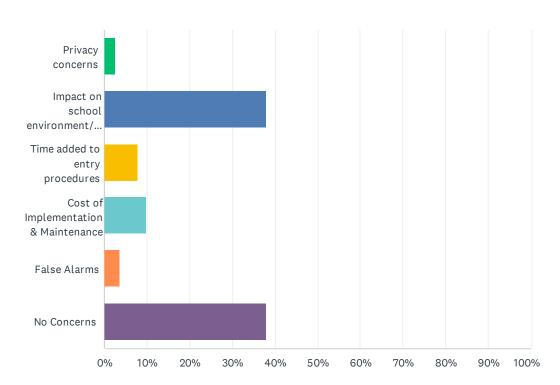


ANSWER CHOICES	RESPONSES	
Yes	85.96%	98
No	14.04%	16
TOTAL		114

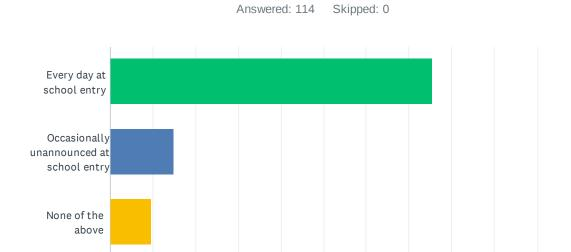


ANSWER CHOICES	RESPONSES	
Yes	78.95%	90
No	21.05%	24
TOTAL		114





ANSWER CHOICES	RESPONSES	
Privacy concerns	2.65%	3
Impact on school environment/student anxiety	38.05%	43
Time added to entry procedures	7.96%	9
Cost of Implementation & Maintenance	9.73%	11
False Alarms	3.54%	4
No Concerns	38.05%	43
TOTAL		113



40%

50%

60%

0%

10%

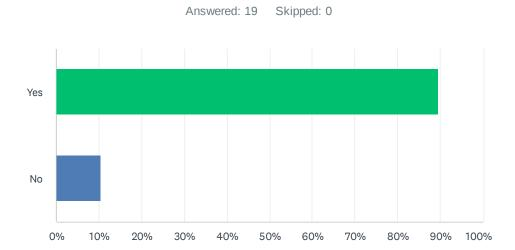
20%

30%

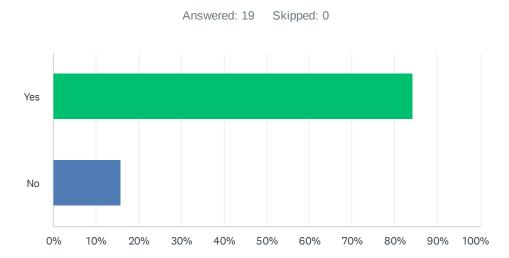
ANSWER CHOICES	RESPONSES	
Every day at school entry	75.44%	86
Occasionally unannounced at school entry	14.91%	17
None of the above	9.65%	11
TOTAL		114

100%

90%

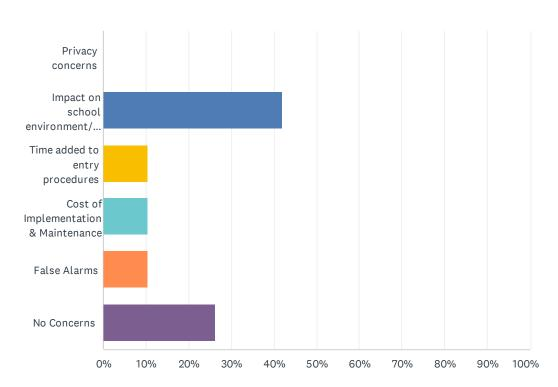


ANSWER CHOICES	RESPONSES	
Yes	89.47%	17
No	10.53%	2
TOTAL		19

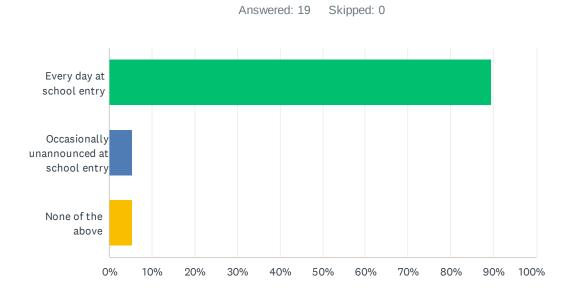


ANSWER CHOICES	RESPONSES	
Yes	84.21%	16
No	15.79%	3
TOTAL		19

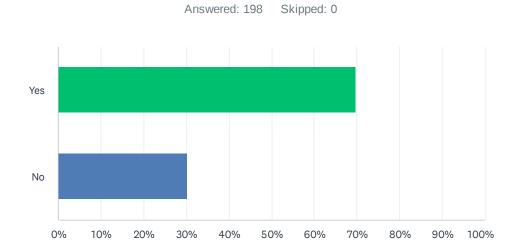




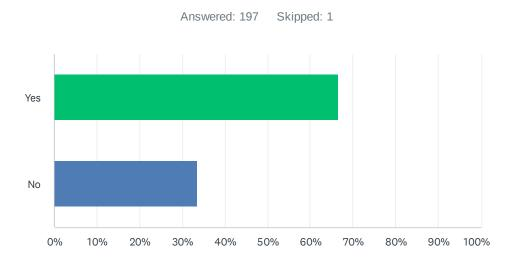
ANSWER CHOICES	RESPONSES	
Privacy concerns	0.00%	0
Impact on school environment/student anxiety	42.11%	8
Time added to entry procedures	10.53%	2
Cost of Implementation & Maintenance	10.53%	2
False Alarms	10.53%	2
No Concerns	26.32%	5
TOTAL		19



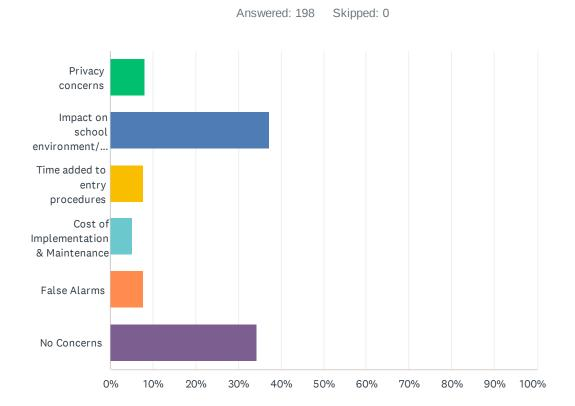
ANSWER CHOICES	RESPONSES	
Every day at school entry	89.47%	17
Occasionally unannounced at school entry	5.26%	1
None of the above	5.26%	1
TOTAL		19



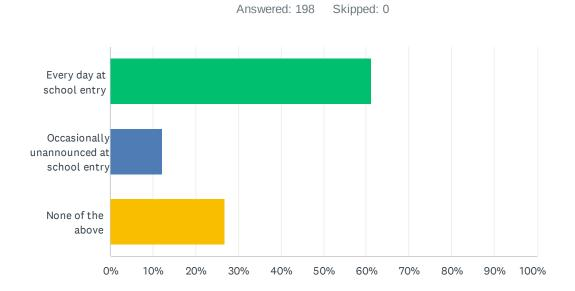
ANSWER CHOICES	RESPONSES	
Yes	69.70%	138
No	30.30%	60
TOTAL		198



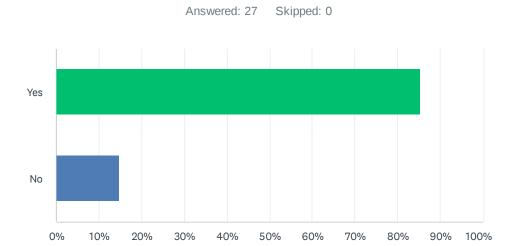
ANSWER CHOICES	RESPONSES	
Yes	66.50%	131
No	33.50%	66
TOTAL		197



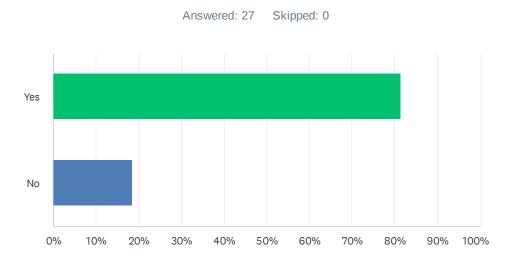
ANSWER CHOICES	RESPONSES	
Privacy concerns	8.08%	16
Impact on school environment/student anxiety	37.37%	74
Time added to entry procedures	7.58%	15
Cost of Implementation & Maintenance	5.05%	10
False Alarms	7.58%	15
No Concerns	34.34%	68
TOTAL		198



ANSWER CHOICES	RESPONSES	
Every day at school entry	61.11%	121
Occasionally unannounced at school entry	12.12%	24
None of the above	26.77%	53
TOTAL		198

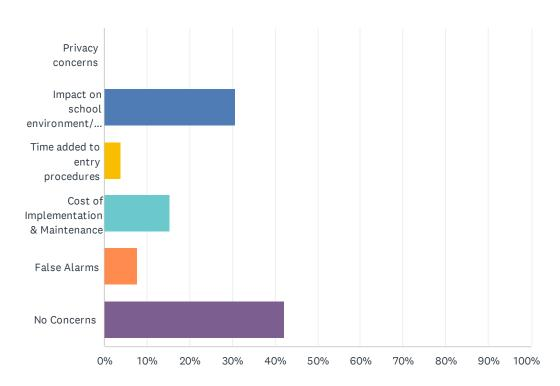


ANSWER CHOICES	RESPONSES	
Yes	85.19%	23
No	14.81%	4
TOTAL		27



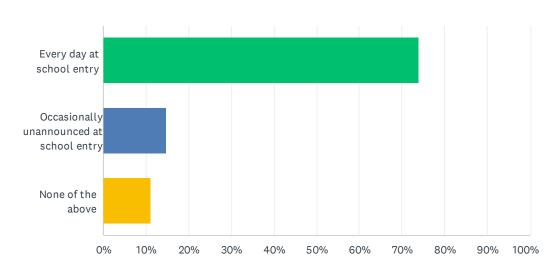
ANSWER CHOICES	RESPONSES	
Yes	81.48%	22
No	18.52%	5
TOTAL		27





ANSWER CHOICES	RESPONSES	
Privacy concerns	0.00%	0
Impact on school environment/student anxiety	30.77%	8
Time added to entry procedures	3.85%	1
Cost of Implementation & Maintenance	15.38%	4
False Alarms	7.69%	2
No Concerns	42.31%	11
TOTAL		26





ANSWER CHOICES	RESPONSES	
Every day at school entry	74.07%	20
Occasionally unannounced at school entry	14.81%	4
None of the above	11.11%	3
TOTAL		27